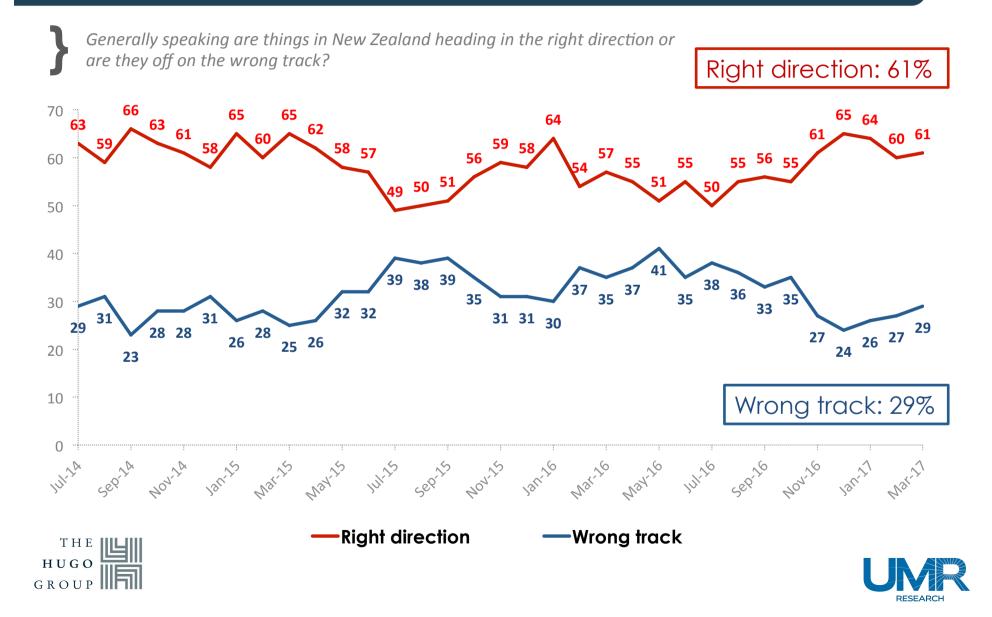


April 2017 Presentation



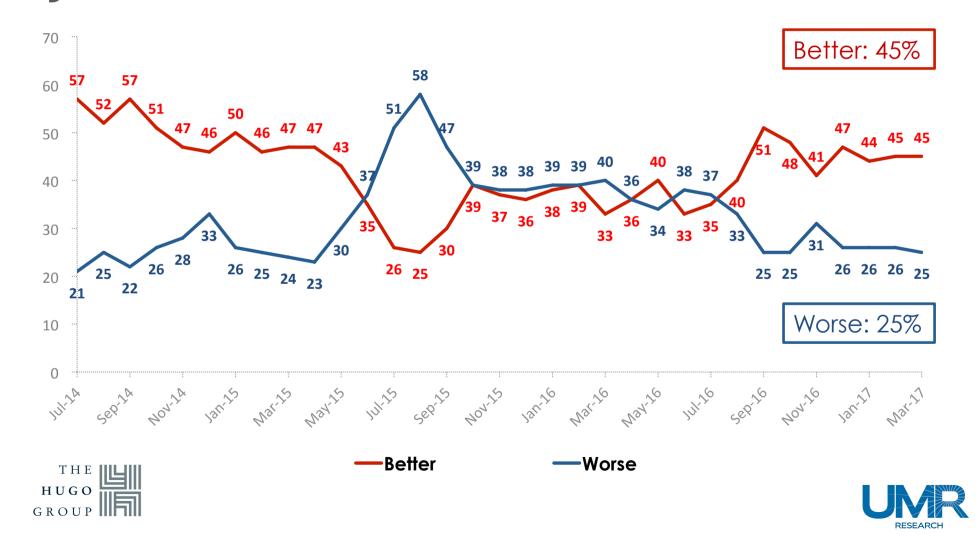


The mood



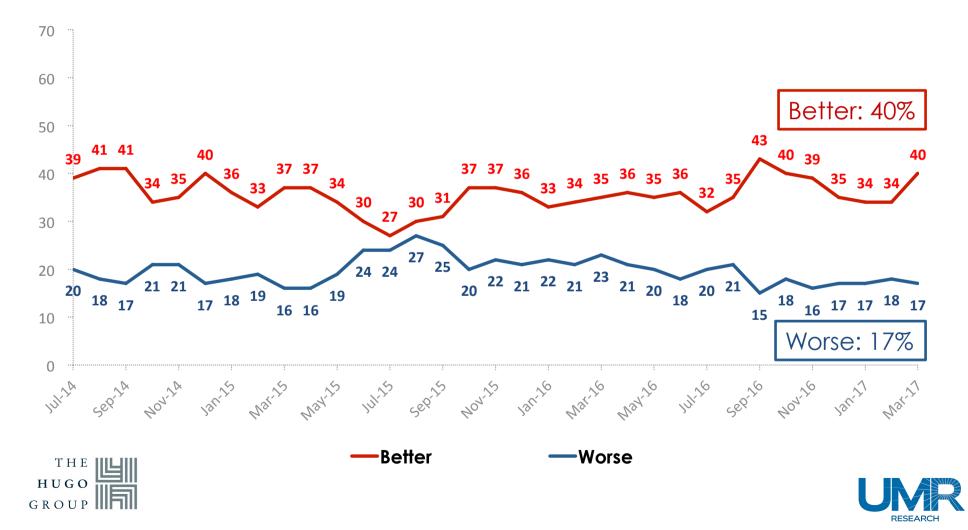
Economic confidence

Do you expect the following to get better or worse in the year ahead? - The economy

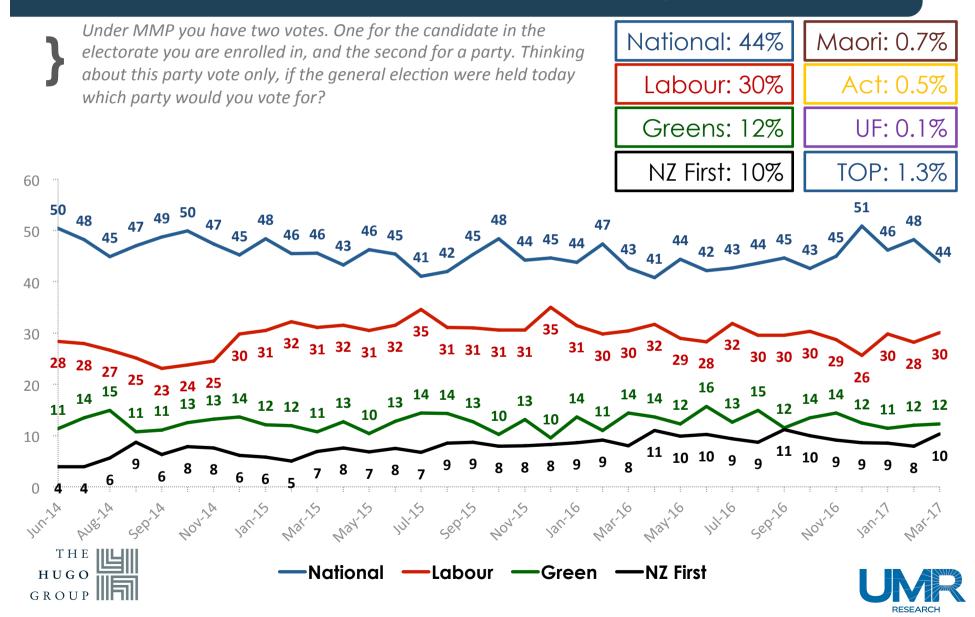


Standard of living

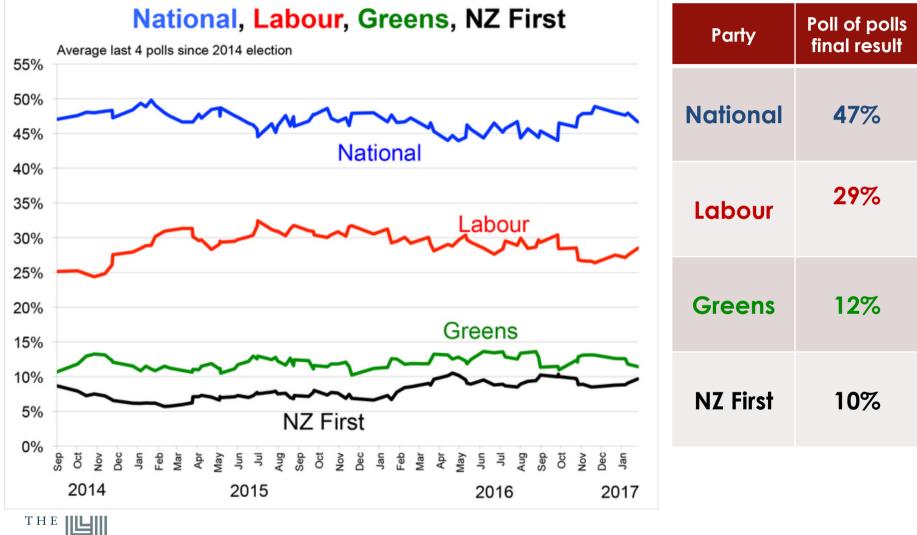
Do you expect the following to get better or worse in the year ahead? - You or your family's standard of living



The vote – monthly tracking



The vote – RNZ poll of polls

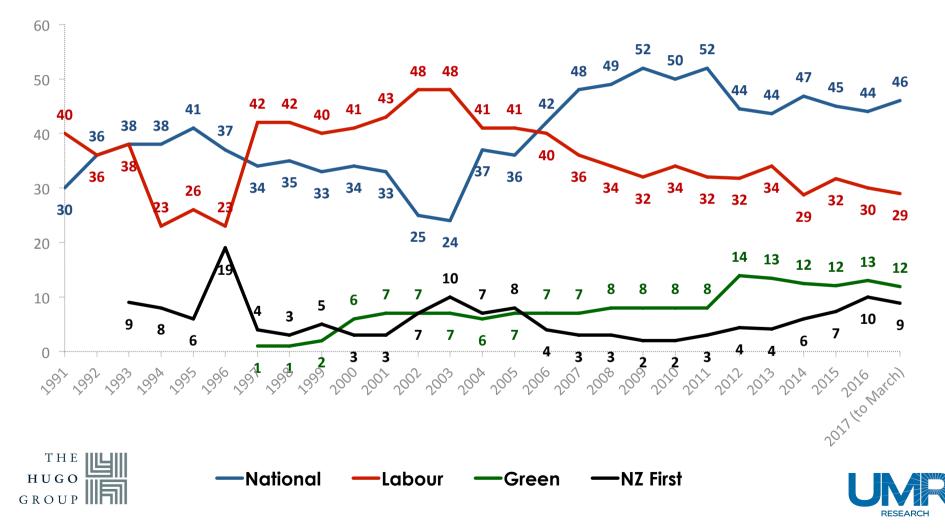






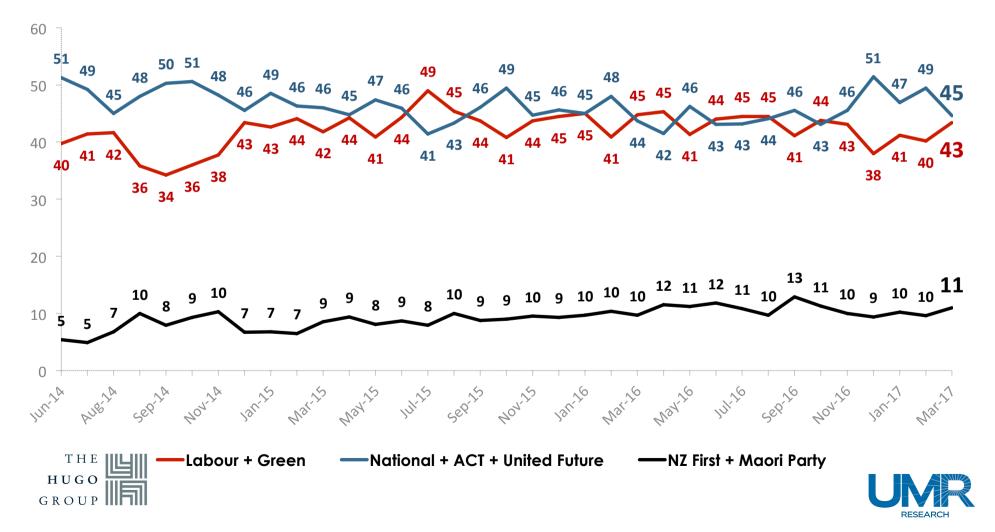
The vote – yearly average

Under MMP you have two votes. One for the candidate in the electorate you are enrolled in, and the second for a party. Thinking about this party vote only, if the general election were held today which party would you vote for?



The vote – left vs right share

Under MMP you have two votes. One for the candidate in the electorate you are enrolled in, and the second for a party. Thinking about this party vote only, if the general election were held today which party would you vote for?



The balance of power

	2015	2016	2017
January	Right Majority	New Zealand First	Māori Party
February	New Zealand First	Māori Party	Right Majority
March	New Zealand First	New Zealand First	New Zealand First
April	New Zealand First	New Zealand First	
May	Māori Party	New Zealand First	
June	New Zealand First	New Zealand First	
July	Left Majority	New Zealand First	
August	New Zealand First	New Zealand First	
September	New Zealand First	New Zealand First	
October	Right Majority	New Zealand First	
November	New Zealand First	New Zealand First	
December	New Zealand First	Right Majority	

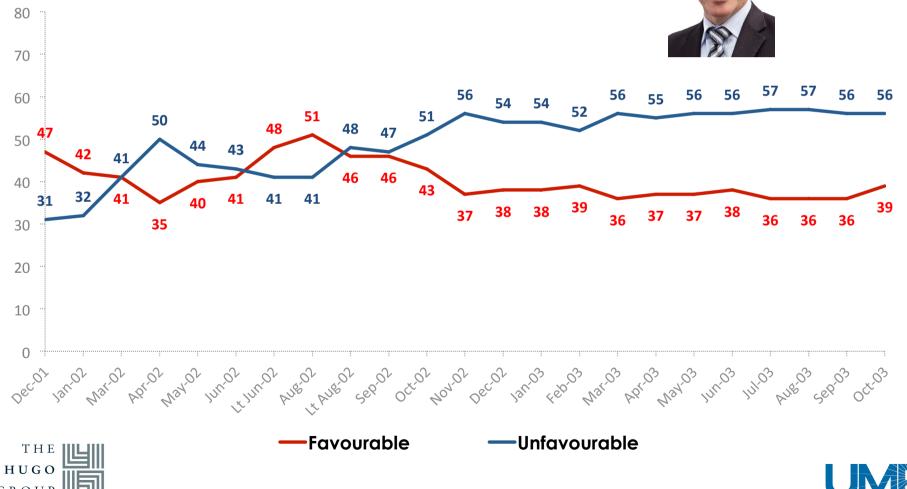


(Assuming ACT, United Future, and Maori Party all retain one electorate seat)



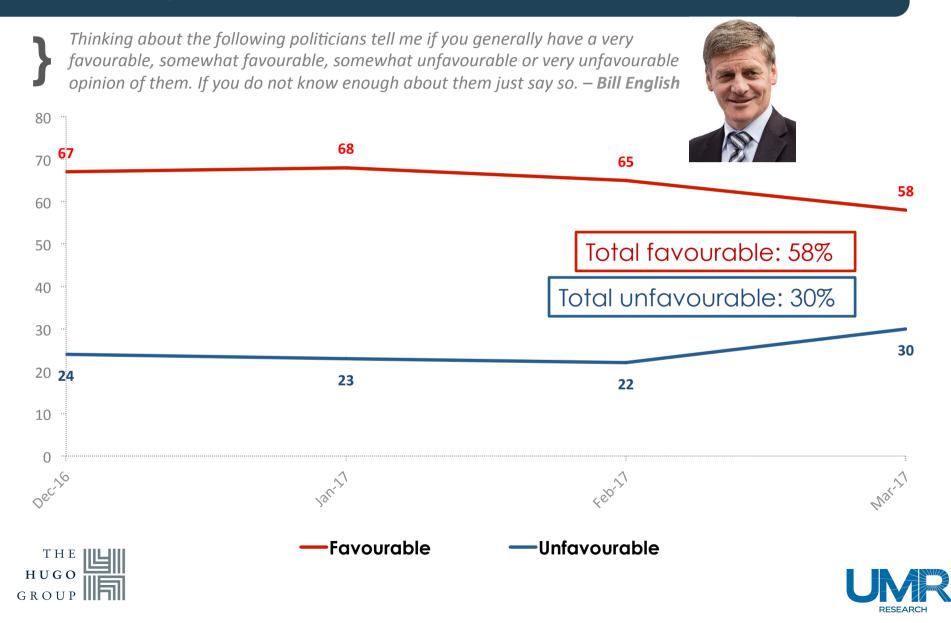
Bill English favourability – take one

Thinking about the following politicians tell me if you generally have a very favourable, somewhat favourable, somewhat unfavourable or very unfavourable opinion of them. If you do not know enough about them just say so. – **Bill English**



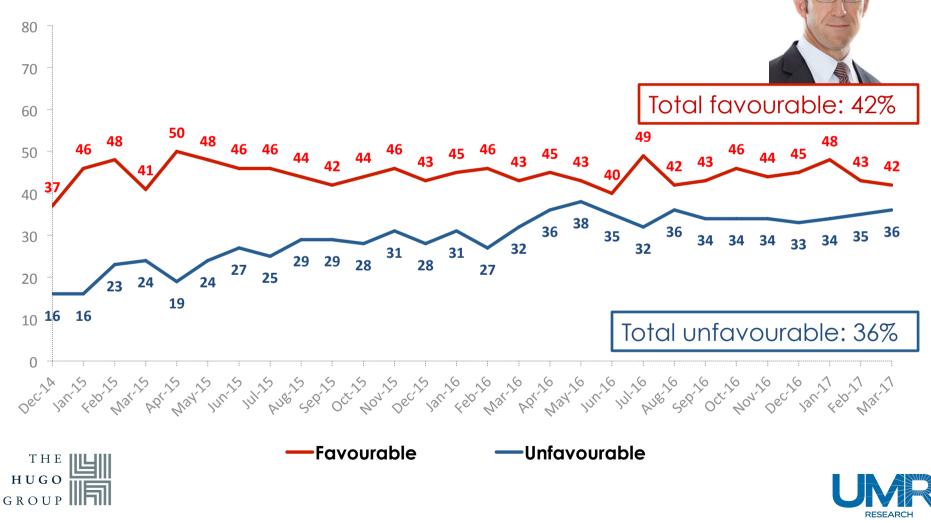
GROUP

Bill English favourability – take two



Andrew Little favourability

Thinking about the following politicians tell me if you generally have a very favourable, somewhat favourable, somewhat unfavourable or very unfavourable opinion of them. If you do not know enough about them just say so. **– Andrew Little**

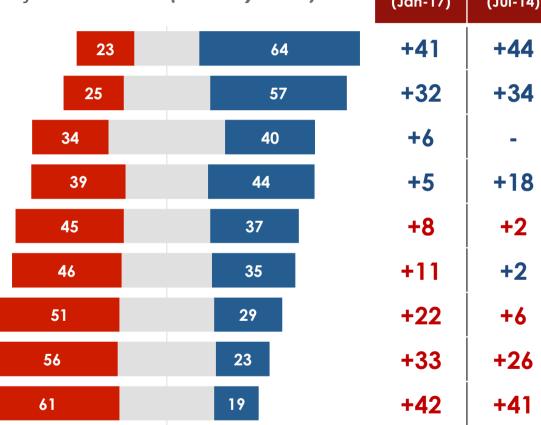


Better party for issues

Do you think a National-led Government or a Labour-led Government would be better at handling each of these issues? (January 2017)

Difference Difference (Jan-17) (Jul-14) +44 +4164 +32+3457 +6 +5 +18+8 +2 +11+2

Managing the economy
Running a stable government
Immigration
Reducing unemployment
Improving the education system
Health
Housing
Reducing child poverty
Closing the gap between rich and poor





Labour-led

Unsure

National-led



The vote - 2014 vs 2017

Under MMP you have two votes. One for the candidate in the electorate you are enrolled in, and the second for a party. Thinking about this party vote only, if the general election were held today which party would you vote for?

Party	March 2014	March 2017	Difference
National	48%	44%	-4%
Labour	31%	30%	-1%
Greens	11%	12%	+1%
NZ First	5%	10%	+5%
ACT	0.6%	0.5%	-0.1%
United Future	0.1%	0.1%	-
Conservative Party	0.8%	0.3%	-0.5%
Mana/internet	0.7%	0.2%	-0.5%
Maori Party	1.7%	0.7%	-1%
The Opportunity Party	-	1.3%	+1.3%





Polling fundamentals – 2014 vs 2017

	March 2014	March 2017	Difference
Leader fav (National) – net	+25	+28	+3
Leader fav (Labour) – net	-7	+6	+13
Net mood	+32	+32	-
Net Economic confidence	+34	+20	-14
Net standard of living	+24	+23	-1





