Crunch time

June 2017



Current poll averages vs last two years

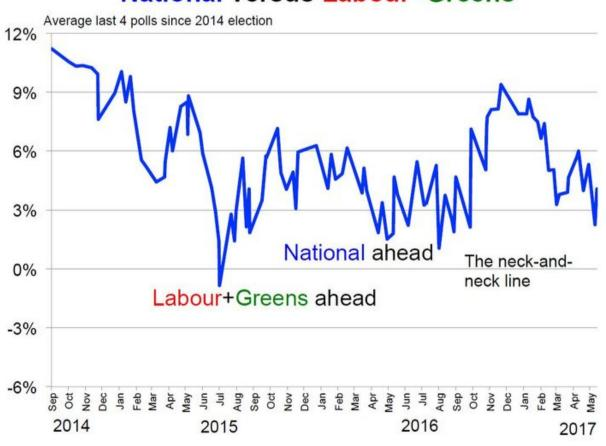
	Nat	Lab	Green	NZ1st	Maori	U.F.	ACT	Mana	Cons/ TOP
2017*	47.6	27.3	11.8	9.1	1.0	0.1	1.0	0	1.0**
2016	47.1	27.9	12.6	8.7	1.4	0.05	0.7	0.3	0.6
2015	48.5	29.7	11.3	6.8	1.2	0.05	0.6	0.2	1.0

- Remarkable stability
- All three most recent polls pre-Barclay/interns problems for National/Labour
- NZ First's 'rise' real, but overhyped?
- * = last three publicly published polls (Reid, Colmar Brunton, Roy Morgan)
- ** = TOP in 2017



Poll of polls

National versus Labour+Greens





Last 3 polls extrapolated to govt formation

	With United Future	Without United Future	With UF, Maori win 2 electorates	
National	58	58	58	
Act	1	1	1	
United Future	1	0	1	
Maori	1	1	2	
TOTAL SEATS – centre-right	61	60	62	
Labour	34	34	34	
Green	15	15	15	
Lab-Green	49	49	49	
NZ First	11	11	11	
TOTAL SEATS – Lab/ Gr/NZF	60	60	61	
TOTAL SEATS	121 – 1 seat majority	120 – hung Parliament	122 – 2 seat majority	

Implications

- Very little has changed
- Ohariu/Maori FPP performance remains critical
 - Dunne so far appears safe
 - Not clear Maori Party is making any inroads
- NZ First holds the balance of power in a hung Parliament
- Note: conventional wisdom says NZ First does better and the Greens worse on election day
 - But that doesn't change much unless NZ First pulls votes from National



Competing scandals: Barclay vs interns

- Do they matter?
- Do they cancel one another out?
- Do they drive some voters to third parties?

- What do they tell us?
 - English does not control the party the way Key did
 - Matt McCarten's influence greatly weakened

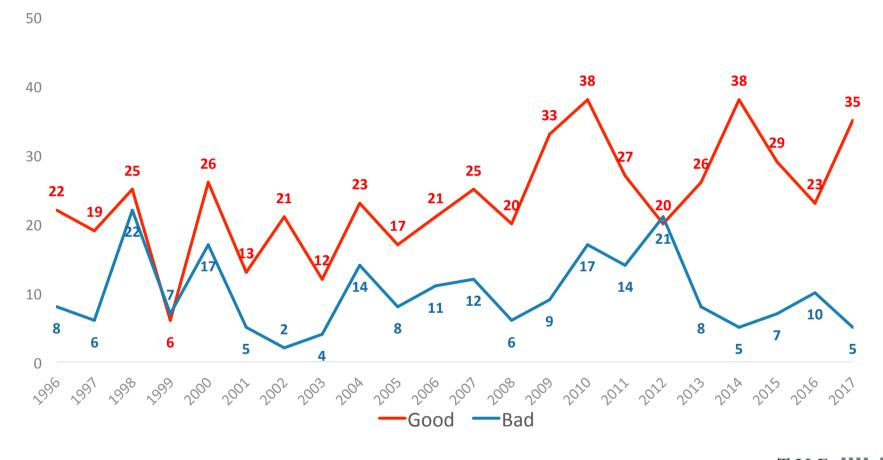


Labour's labour policy

- Two key elements:
 - Unjustified dismissal appeal process added to 90 day trials
 - Fair Pay Agreeements a feint in the direction of national awards/bargaining
 - No detail offered on how this would work, esp. given low levels of union membership
- Two symbolic elements:
 - Raise minimum wage to \$16.50/hr
 - Directly affecting 2.9% of the workforce
 - Living Wage for 'core public service'
 - Most already paid more than the Living Wage

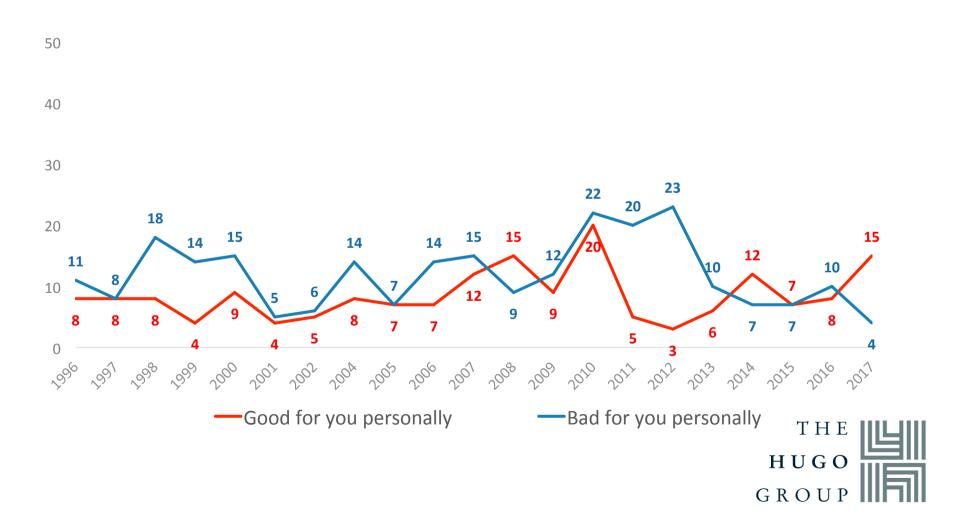


The Budget – good or bad overall?

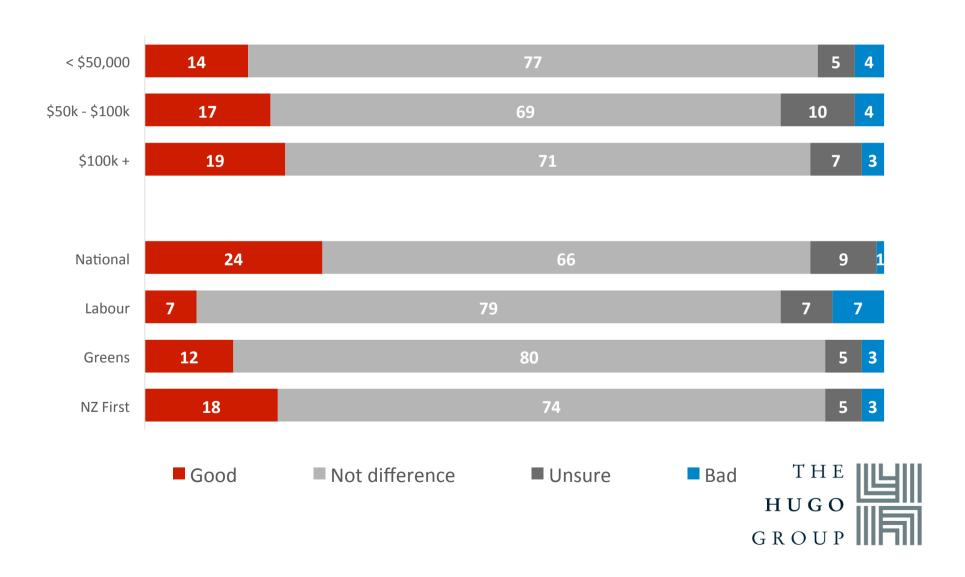




The Budget – good for me?



The Budget – by demographic



Election issues - immigration

Views towards immigration - all

On a scale of 0 to 10, where 10 means you think immigration into New Zealand is an entirely positive thing, and 0 means you think immigration into New Zealand is an entirely negative thing, how would you describe your views towards immigration?



■ Negative (0-3) ■ 4 to 6 ■ Unsure ■ Positive (7-9) ■ 10 - Entirely positive

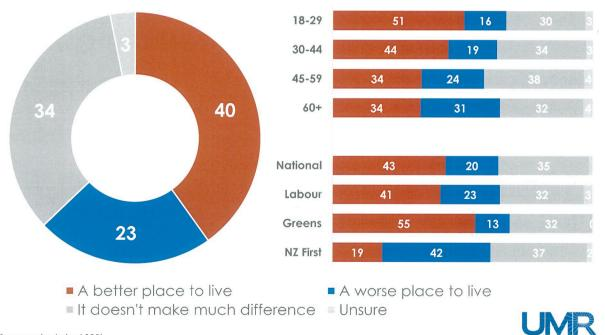
UM RESEARCH



Immigration – good or bad for NZ?

Increasing immigration: better or worse for NZ?

Overall, do you think having an increasing number of people of many different races, ethnic groups, and nationalities in our country makes New Zealand...?



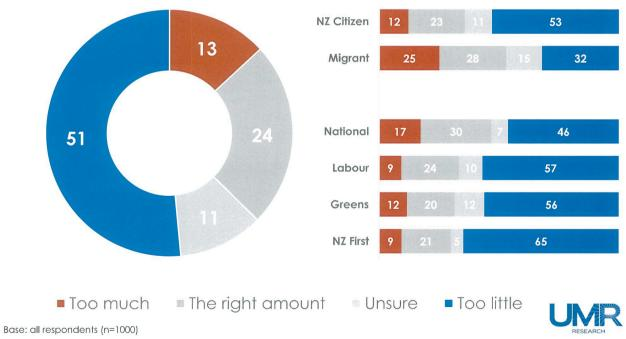




Immigration - engagement

Do we talk about immigration enough?

Do you think the issue of immigration has been discussed in New Zealand too much, too little or the right amount in the last year or so?



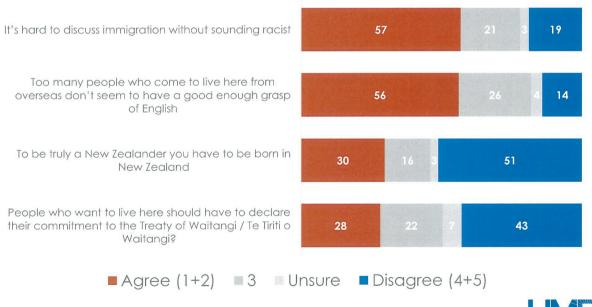




Immigration – the button-pushers

Key attitudes on immigration

On a 1 to 5 scale where 1 means strongly agree and 5 means strongly disagree, how much do you agree or disagree with the following statements



UM RESEARCH



Policy issues

- Infrastructure funding package pending
- S36 reform pushed off to mid-2018
 - But 'market studies' permitted
 - Construction industry a likely early candidate
- Transport fuel competitiveness
 - Expecting more smoke than fire due early next week
- Copyright law review
- Water Labour confirms water charging
- State sector appointments who will replace David Smol?

